


L'ABODE CHECK IT OFF

There's no need to feel like a deer caught in the headlights. Check it off and feel as prepped as Prancer.



GENERAL

- Remove any personal pictures / photos and frames from around your home
- Place felt pads under all furniture legs to ensure floor is protected and avoid scratching
- Provide spare light bulbs and batteries




BEDROOMS

- Clear at least half a robe per bedroom
- If you have an open wardrobe, you must remove all clothing and items. If you have ability to lock your cupboards, you can keep you belongings there but it must be locked
- Clear the tops and drawers of all bedside tables
- Leave out clean mattress protectors, doonas, doona protectors, extra blankets and pillows for each bed (You must replace any stained items. If there are any stained, worn or not hygiene compliant items these will be replaced during the clean and charged to your account + short notice handling fee)
- Lock up your linen cupboard to prevent your personal linen going missing or getting used
- Any beds with wheels, place castor cups on the wheels to avoid rolling around



QUEEN SIZE BEDROOM

- 1 Queen size bed head
- 1 Queen size bed mattress with ensemble mattress or base
- 1 Queen size mattress protector
- 4 pillows and 4 pillow protectors



- 1 King size doona
- 1 King size doona protector
- 2 Coloured cushions to dress bed with
- 2 Bedside table and lamp
- Coat hangers
- 1 Waste paper bin
- Prints / artwork
- 1 Throw rug
- 1 Mirror
- 1 Alarm clock
- 1 Chest of drawers/console
- Clothes hanging space
- Linen provided by L'Abode Accommodation: doona cover, top sheet, bottom sheet, pillow cases

BEDROOM 2

- 2 King size bed heads
- 1 King size bed mattress with ensemble mattress or base
- 1 King size mattress protector
- 4 pillows and 4 pillow protectors
- 2 double doona
- 1 King size doona protector
- 2 Coloured cushions to dress bed with
- 2 Bedside table and lamp
- Coat hangers



L'ABODE

1 Waste paper bin
Prints / artwork
2 Throw rugs
1 Mirror
1 Alarm clock
1 Chest of drawers/console
Clothes hanging space
Linen provided by L'Abode Accommodation: doona cover, top sheet, bottom sheet, pillow cases.

BATHROOMS AND POWDER ROOMS

Clear out all bathroom cabinets
Remove products from bath and shower
Treat any mould effected areas
Re-grout any tiles or areas that need attention
Ensure lights and extractor fans are working
Leave 1 x hair dryer

Remove any mouldy silicone and reseal



INTERNET

- Ensure you provide unlimited wifi (this is a L'Abode requirement)
- Provide router location & troubleshoot guide in case of internet

Provide clear login / password details for your network



KITCHEN

- Book a pest treatment if you have any prior knowledge of cockroaches, ants, spiders, mice.
- Empty the pantry (leave basic cooking items like herbs, spices, salt, pepper, any unopened cans). Throw out anything perishable or out-of-date
- Thoroughly clean the oven and the microwave as this is not included in the initial clean (we can organise this for an additional \$65)
- Clean the cupboards and ensure hinges are in working order
- Clear out the entire fridge and make it gleam
- Clear out the entire freezer and make it gleam
- Ensure all appliances are in good working order (kettle, sandwich press, dishwasher etc.)
- Remove or lock away any alcohol
- Remove any expensive, sentimental or delicate crockery items
- Ensure your crockery in not chipped or damaged
- Leave enough crockery / cutlery for the maximum number of guests plus an additional 2 sets
- Consider getting a glass top to protect table tops
- Place felt stoppers on any table and chair legs that are on surfaces like floorboards and tiles
- Ensure there is enough dishwashing liquid and dishwasher capsules

STAIRS

- Check stability of railings and stairs
- Repair any loose or damaged carpet
- Let us know of any ladders or other non-stair access points



L'ABODE

LAUNDRY

Clear out lint filter on dryer – to avoid any fire risks

Ensure there is a clothes rack, iron / ironing board

Leave clear instructions on how to work washing machine and dryer



BALCONIES AND OUTDOOR AREAS

Check balcony railings and flooring for stability

() Check height of balcony is compliant

Make sure any glass is gleaming

Organise for a gardener to maintain any outdoor areas on a regular basis (every 2 weeks)

Ensure automatic watering systems are functioning correctly

Clean outdoor furniture

Clean the BBQ and make sure gas bottles are full (or a 2nd one is available)

Jet blast any mouldy or mildew hard surfaces on exterior of home

Remove all cobwebs (both internal and external walls)

Clean out guttering

Ensure any fire pits or pizza ovens have enough wood/gas

Eliminate stray items from the yard (such as pet toys)

Ensure any fencing is secured

Ensure outdoor lighting is working

Make sure any pathways / stairs are secure and safe

Parking – provide parking instructions



POOLS

Ensure your pool is council compliant

Organise a weekly pool cleaner

Leave detailed pool instructions, E.g. heating

Make sure pool toys are accessible

Provide photo of pool heater and identify which button to press to turn on the heat – can be placed guest manual



HAZARDS AND SAFETY

Provide fire extinguishers, first aid kits and fire blankets

Check smoke alarms are in full working order

Ensure door stops are installed to prevent damage to walls

Repair leaking taps, broken tiles, loose floorboards etc.




INSURANCE

Take out landlord insurance

Take pictures of your home and its contents

Lock away any valuables



FINAL CLEAN

\bigcirc	Remove or professionally steam clean major stains on carpets / fabrics
	Ensure all windows are gleaming and sills dusted
	Vacuum the entire home

Mop any tiled surfaces / floorboards



AND LAST BUT NOT LEAST

	Get 3 x sets of keys cut including front / back doors
\bigcup	garages and utility rooms

- The guest & L'Abode must have access to the electrical switch board, hot water system and internet modem
- Let us know of any areas likely to be effected by heavy rain
- Organise for someone to collect your mail or redirect it
- Ensure your Guest Manual is complete
- You must organise for someone to put your rubbish bins out on collection day to avoid a back log and overflow with each guest and your return home.

(We recommend asking a neighbour, your gardener/pool cleaner or handyman)





L'ABODE

ACCOMMODATION SPECIALISTS



1300LABODE



info@labodeaccommodation.com.au



labodeaccommodation.com.au

